ORDER EXAMPLE To correctly order this model follow the example specified below:

PRODUCT TBT#120 OR 2 IDR CRO

TBT#120 OR2 Article code found in the prices table on the side IDR Version Code, operating type IDR=Water

CRO Colour code to be checked in the Tubes Colour Chart

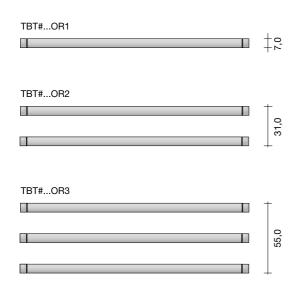
RECESSED PART INCTBT#120 2 IDR

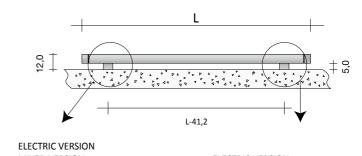
INCTBT#120 2 Article code found in the prices table on the side IDR Version Code, operating type IDR=Water

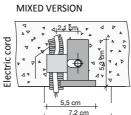
ACCESSORIES

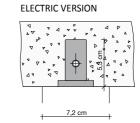
Cod. GVR One way Remote Valve Assembly, CHROME finish Cod. GVRC#* One way Remote Valve Assembly, COLOUR finish*

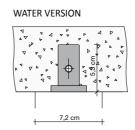
 $\mbox{\ensuremath{\mbox{\$}}}$ Specify the color code, e.g.: 9010, after checking the Tubes Colour Chart

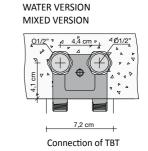






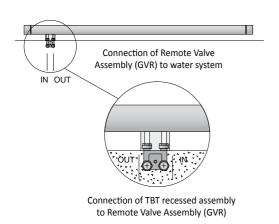




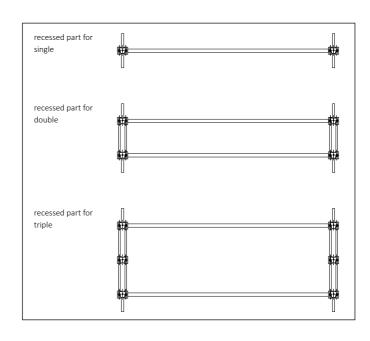


CONNECTION TO WATER SYSTEM

The connection to the water and/or electric system is with the Recessed Part for TBT which can be ordered separately but is strictly required.



LAYOUT OF RECESSED PART







The full price of the needed TBT is calculated by summing the price of the external part (external TBT), the corresponding recessed part (recessed TBT) and the price of only one Remote Valve Assembly (GVR). VAT and transport costs are not included

PRICE ONLY FOR THE EXTERNAL PART (TBT external) Includes the external TBT and everything required for installation to the recessed part (see below).

			Coloured	d version	Chrom	e plated version		HYDRAUL	IC VERSION	ELECTRIC	VERSION	DUAL V	ERSION
	Model	L (cm)	Watts ΔT 50°C	Watts ΔT 30°C	Watts ΔT 50°C	Watts ΔT 30°C	Watts Electric version	Coloured version (€)	Chrome pla- ted version (€)	Coloured version (€)	Chrome pla- ted version (€)	Coloured version (€)	Chrome pla- ted version (€)
SINGLE	TBT#200OR1	200,0	199	110	127	65	93						
	TBT#180OR1	180,0	186	102	114	58	83						
	TBT#150OR1	150,0	151	83	95	49	68						
	TBT#120OR1	120,0	127	70	76	39	53						
DOUBLE	TBT#200OR2	200,0	398	219	254	130	186						
	TBT#180OR2	180,0	372	203	228	117	166						
	TBT#150OR2	150,0	302	166	190	98	136						
	TBT#120OR2	120,0	254	140	152	78	106						
TRIPLE	TBT#200OR3	200,0	597	329	381	195	279						
	TBT#180OR3	180,0	558	342	342	175	249						
	TBT#150OR3	150,0	453	285	285	146	204						
	TBT#120OR3	120,0	381	228	285	146	159						

Colours not available: GRCR

PRICE ONLY FOR THE RECESSED PART (TBT recess) It includes the wall recessed part for connection to the Remote Valve Assembly and the support of the external part of TBT.

	Model	HYDRAULIC VERSION	ELECTRIC VERSION	DUAL VERSION
	INCTBT#120			
SINGLE	INCTBT#150			
SINGLE	INCTBT#180			
	INCTBT#200			
	INCTBT#120			
DOUBLE	INCTBT#150			
DOUBLE	INCTBT#180			
	INCTBT#200			
	INCTBT#120			
TRIPLE	INCTBT#150			
IRIPLE	INCTBT#180			
	INCTBT#200			

ELECTRIC ADJUSTERS

Electrical setting is via the use of the following thermostats that regulate the room temperature by interacting with up to max 5 radiators.

cod. ZRF007	cod. ZRF004	Code	Description	Price**(€)
COU.ZAN OO/	COU. ZAT OU4	ZRF004*	Kit with WALL type room thermostat (radio frequency)	
TUBES +	TUBBS	ZRF007*	Kit with WALL type room thermostat (radio frequency) with weekly PROGRAMMING	

^{**} The price of the two kits mentioned above includes the wall box radiofrequency receiver that strictly must be installed.

REMOTE VALVE ASSEMBLY

Valve and Lockshield assembly for remote connection (GVR), can be installed up to a maximum distance of 6 metres from the radiator.

Connection of Remote Valve Assembly (GVR) to water system



For the GVRC code you must specify the colour required The external finish of the GVR is only Glossy Chrome-plated



ORDER EXAMPLE To correctly order this model follow the example specified below:

PRODUCT TBT#120 VE 2 IDR CRO

TBT#120 VE 2 Article code found in the prices table on the side IDR Version Code, operating type IDR=Water

CRO Colour code to be checked in the Tubes Colour Chart

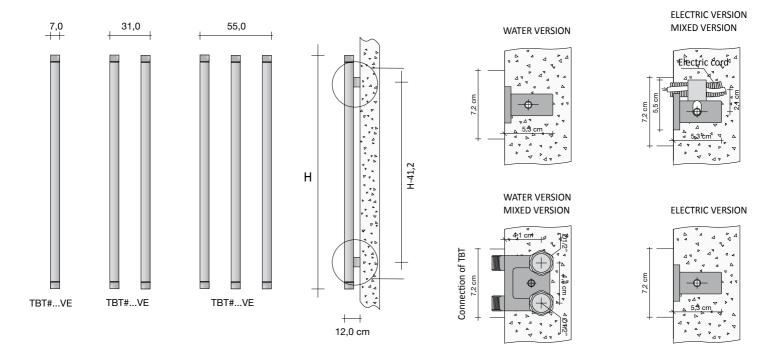
RECESSED PART INCTBT#120 2 IDR

INCTBT#120 2 Article code found in the prices table on the side
IDR Version Code, operating type IDR=Water

ACCESSORIES

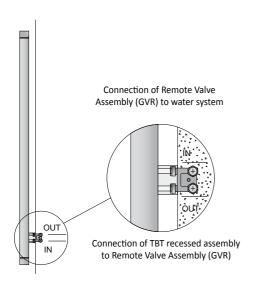
Cod. GVR
One way Remote Valve Assembly, CHROME finish
Cod. GVRC#*
One way Remote Valve Assembly, COLOUR finish*

* Specify the color code, e.g.: 9010, after checking the Tubes Colour Chart

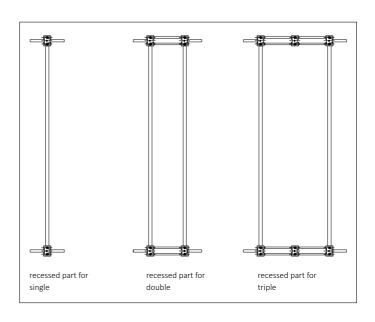


CONNECTION TO WATER SYSTEM

The connection to the water and/or electric system is with the Recessed Part for TBT which can be ordered separately but is strictly required.



LAYOUT OF RECESSED PART





PRICE ONLY FOR THE EXTERNAL PART (TBT external) Includes the external TBT and everything required for installation to the recessed part (see below).

			Coloured	d version	Chron	ne plated version		HYDRAUL	IC VERSION	ELECTRIC	VERSION	DUAL V	ERSION
	Model	H (cm)	Watts ΔT 50°C	Watts ΔT 30°C	Watts ∆T 50°C	Watts ΔT 30°C		Coloured version (€)	Chrome pla- ted version (€)	Coloured version (€)	Chrome pla- ted version (€)	Coloured version (€)	Chrome pla- ted version (€)
SINGLE	TBT#200VE1	200,0	193	103	118	63	93						
	TBT#180VE1	180,0	172	92	106	57	83						
	TBT#150VE1	150,0	149	80	88	47	68						
	TBT#120VE1	120,0	115	63	71	38	53						
DOUBLE	TBT#200VE2	200,0	386	207	236	126	186						
	TBT#180VE2	180,0	344	184	212	113	166						
	TBT#150VE2	150,0	298	160	176	94	136						
	TBT#120VE2	120,0	230	125	142	76	106						
TRIPLE	TBT#200VE3	200,0	579	310	354	189	279						
	TBT#180VE3	180,0	516	276	318	170	249						
	TBT#150VE3	150,0	447	240	264	141	204						
	TBT#120VE3	120,0	345	188	213	114	159						

Colours not available: GRCR

PRICE ONLY FOR THE RECESSED PART (TBT recess) It includes the wall recessed part for connection to the Remote Valve Assembly and the support of the external part of TBT.

	Model	HYDRAULIC VERSION	ELECTRIC VERSION	DUAL VERSION
	INCTBT#120			
SINGLE	INCTBT#150			
SINGLE	INCTBT#180			
	INCTBT#200			
	INCTBT#120			
DOUBLE	INCTBT#150			
DOUBLE	INCTBT#180			
	INCTBT#200			
	INCTBT#120			
TRIPLE	INCTBT#150			
IRIPLE	INCTBT#180			
	INCTBT#200			

ELECTRIC ADJUSTERS

Electrical setting is via the use of the following thermostats that regulate the room temperature by interacting with up to max 5 radiators.

cod. ZRF007	cod. ZRF004	Code	Description	Price**(€)
COU. ZAPOU/	COU.ZRF004	ZRF004*	Kit with WALL type room thermostat (radio frequency)	
TUBES +	TUDES +	ZRF007*	Kit with WALL type room thermostat (radio frequency) with weekly PROGRAMMING	

 $^{{}^{**} \ \}text{The price of the two kits mentioned above includes the wall box radiofrequency receiver that strictly must be installed.}$

REMOTE VALVE ASSEMBLY

Valve and Lockshield assembly for remote connection (GVR), can be installed up to a maximum distance of 6 metres from the radiator.

Connection of Remote Valve Assembly (GVR) to water system

	m 5;	Code	Description	Finishes	Price (€)
VALVE	(Pipe centre) 8	GVR#	RECESSED valve and lockshield assembly for remote connection	CHROME	
TIN OUT	Interaxis (P	GVRC#	RECESSED valve and lockshield assembly for remote connection	COLOUR	



ORDER EXAMPLE To correctly order this model follow the example specified below:

PRODUCT TBT#150 BA1 IDR CRO

TBT#150 BA1 Article code found in the prices table on the side IDR Version Code, operating type IDR=Water

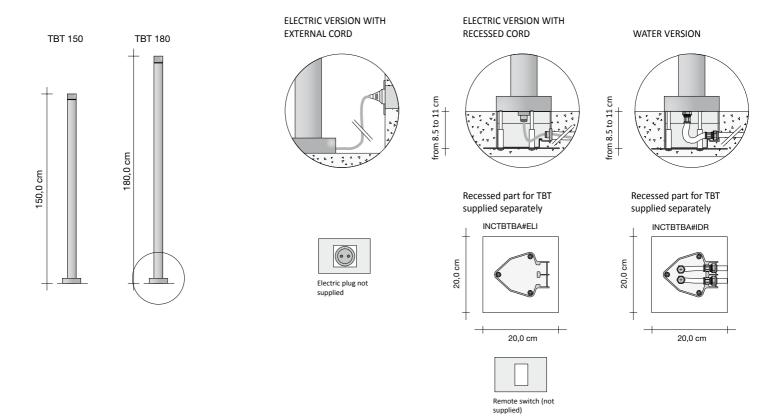
CRO Colour code to be checked in the Tubes Colour Chart

RECESSED PART INCTBTBA#IDR

INCTBTBA# Article code found in the prices table on the side
IDR Version Code, operating type IDR=Water

ACCESSORIES

Cod. GVR
One way Remote Valve Assembly, CHROME finish
Cod. GVRC#*
One way Remote Valve Assembly, COLOUR finish
*Specify the color code, e.g.: 9010, after checking the Tubes Colour Chart



ELECTRIC ADJUSTERS

Electrical setting is via the use of the following thermostats that regulate the room temperature by interacting with up to max 5 radiators.

cod. ZRF007	cod. ZRF004	Code	Description	Price**(€)
COU.ZAPOU/	COU. ZAFOU4	ZRF004*	Kit with WALL type room thermostat (radio frequency)	
TUDES	TUBBS	ZRF007*	Kit with WALL type room thermostat (radio frequency) with weekly PROGRAMMING	

^{**} The price of the two kits mentioned above includes the wall box radiofrequency receiver that strictly must be installed.



FLOOR version WATER operating

Model	del H L		Coloured	d version	Chrome pla	ted version	Coloured version	Chrome plated version
	(cm)	(cm)	Watts ∆T 50°C	Watts ∆T 30°C	Watts ∆T 50°C	Watts ∆T 30°C	(€)	(€)
TBT150	150,0	14,5	149	80	88	47		
TBT180	180,0	14,5	172	92	106	57		

FLOOR version **ELECTRIC OPERATING WITH EXTERNAL CORD**

Model	H (cm)	L (cm)	Coloured version Watts	Chrome plated version Watts	Coloured version (€)	Chrome plated version (€)
TBT150	150,0	14,5	68	68		
TBT180	180,0	14,5	83	83		

FLOOR version **ELECTRIC operating with RECESSED CORD**

Model	Н	L	Coloured version	Chrome plated version	Coloured version	Chrome plated version
	(cm)	(cm)	Watts	Watts	(€)	(€)
TBT150	150,0	14,5	68	68		
TBT180	180,0	14,5	83	83		

Colours not available: GRCR

PRICE ONLY FOR THE RECESSED PART (TBT recess)
Includes the floor recessed part for connection to the Remote Valve Assembly and the support of the external part of TBT.

	Model	HYDRAULIC VERSION	ERSION HIDDEN WIRE
SINGI F	INCTBTBA#		

REMOTE VALVE ASSEMBLY

Valve and Lockshield assembly for remote connection (GVR), can be installed up to a maximum distance of 6 metres from the radiator.

Connection of Remote Valve Assembly (GVR) to water system

VALVE S S C C C C C C C C C C C	m> 5,5 cm	Code	Description	Finishes	Price (€)
	(Pipe centre) 8	GVR#	RECESSED valve and lockshield assembly for remote connection	CHROME	
	Interaxis (P	GVRC#	RECESSED valve and lockshield assembly for remote connection	COLOUR	